

| item Fait# | Description w | ning item # | пеш га | 11 # | Description | wiring mein # |
|----------------|----------------------------|--------------|---------|------------|-----------------------|----------------|
| FAN ASSEMBLIES | | | | ND BALLAS | | |
| 8 Ft & 12 Ft | | | C. Ba | llast, Ele | ctronic | (3) |
| A. 12W Energy | Efficient Fan Assembly | (1) | 04 | 80130 | 2 lamps (BA.44816 | 576) |
| 0477655 | Fan Motor, Evaporato | r | 04 | 80131 | 3 lamps (BA.44816 | 554) |
| | (MO.4410546) | | 04 | 80132 | 4 lamps (BA.44816 | 577) |
| 0461805 | Fan Blade (FB.4780446 |) | D. | | Fluorescent Lamp | (4) |
| | | | | | Replace with like fix | xtures |
| 6 Ft Only | | | | | | |
| A. 7W Energy | Efficient Fan Assembly | (1) | LED Fix | TURES ANI | D POWER SUPPLY | |
| 0477654 | Fan Motor, Evaporato | r | E. 05 | 01213 | Power Supply (EP | 2.4481861) (5) |
| | (MO.4410545) | | F. | | LED Canopy Fixt | |
| 0142780 | Fan Blade (FB.0142780) |) | | | Replace with like fix | xtures |
| | | , | G. | | LED Shelf Fixtur | |
| THERMOSTATS | | | | | Replace with like fi | () |
| B. Optional Ac | ljustable Refrigeration Th | ermostat (2) | | | 1 | |

Data sheet-Excel-B3XC-LEP

Note: Revision H: Added high glide refrigerant note. Other changes marked by bar, underline or circle.

Engineering Plan Views

Merchandiser Drip Pipe (in.) Merchandiser Liquid Line (in.)

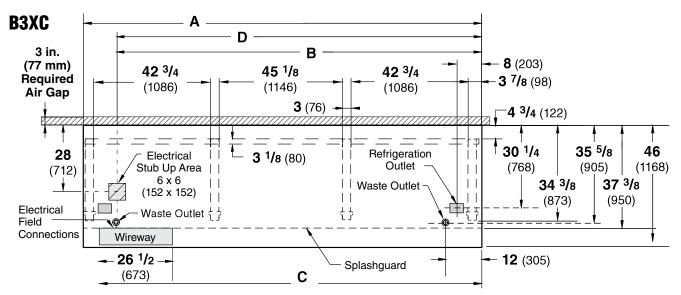
 $1^{1/4}$ 3/8 Merchandiser Suction Line (in.) 7/8

PHYSICAL DATA

Bulk Convertible

05-2006

Dimensions shown as inches and (mm).



NOTE: Case-to-Case Electrical Connections are made IN FRONT OF SPLASHGUARD.

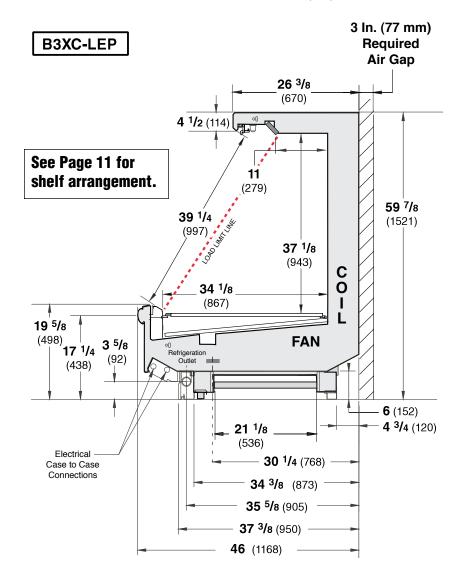
FRONT

| | 6 ft | 8 ft | 12 ft |
|---|--------------------------------------|--------------------------------------|---------------------------------------|
| General | | | |
| (A) Case Length (without ends or partitions) | 72 3/8 (1838) | 96 3/8 (2448) | 144 1/2 (3670) |
| (Each end and insulated partition adds $1^{-1}/2$ in. (38 mm) to case line up.) | | | |
| Maximum O/S dimension of case back to front | | | |
| (includes bumper) | 46 (1168) | 46 (1168) | 46 (1168) |
| Back of case to front of splashguard | 37 3/8 (950) | 37 ³ / ₈ (950) | 37 ³ / ₈ (950) |
| Back of case to O/S edge of front leg | 34 3/8 (873) | 34 3/8 (873) | 34 3/8 (873) |
| Distance between edges of external legs and center legs | 29 1/2 (750) | 42 3/4 (1085) | 42 3/4 (1085) |
| Distance between edges of center legs | NA | NA | 45 ¹ / ₈ (1146) |
| Distance between front legs and splashguard | 2 5/8 (66) | 2 5/8 (66) | 2 5/8 (66) |
| Electrical Service (Electrical Field Wiring connection point) | | | |
| (B) RH End of case to center of stub up area | 60 1/4 (1530) | 84 1/4 (2140) | 132 3/8 (3363) |
| Back of case to center of stub up area | 28 (712) | 28 (712) | 28 (712) |
| Length of electrical wireway Wireway | 26 1/2 (673) | 26 1/2 (673) | 26 1/2 (673) |
| (C) RH End of case to LH end of wireway | 66 1/8 (1680) | 90 1/8 (2289) | 138 1/4 (3511) |
| Waste Outlets (One each end) | | | |
| (D) RH End of case to the center of LH waste outlet | 60 3/8 (1533) | 84 3/8 (2143) | 132 1/2 (3366) |
| RH End of case to the center of RH waste outlet | 12 (305) | 12 (305) | 12 (305) |
| Back O/S of case to center of waste outlets | 35 ⁵ / ₈ (905) | 35 ⁵ / ₈ (905) | 35 ⁵ / ₈ (905) |
| Schedule 40 PVC drip pipe | 1 1/4 (32) | 1 1/4 (32) | 1 1/4 (32) |
| Refrigeration Outlet | | | |
| Back of case to center of refrigeration outlet | 30 1/4 (768) | 30 1/4 (768) | 30 1/4 (768) |
| RH end of case to center of refrigeration outlet | 8 (203) | 8 (203) | 8 (203) |

Multi-deck, Wide Footprint, Extended Canopy Low Front, 3 Display Levels

DOE 2012 Energy Efficiency Compliant Hussmann refrigerated merchandisers configured for sale for use in the United States meet or surpass the requirements of the DOE 2012 energy efficiency standards.

Dimensions shown as inches and (mm).



NSF Certification

This merchandiser model is manufactured to meet NSF/ANSI (National Sanitation Foundation) Standard #7 requirements for construction, materials & cleanability.

| Estimated Charge** | | B3XC-LEP | | | |
|--------------------|--------|----------|--------|--|--|
| 6 ft | 2.3 lb | 37 oz | 1.0 kg | | |
| 8 ft | 3.2 lb | 51 oz | 1.5 kg | | |
| 12 ft | 4.5 lb | 72 oz | 2.0 kg | | |

^{**}This is an average for all refrigerant types. Actual refrigerant charge may vary by approximately half a pound (8 oz/0.2 kg).

Impact Excel B3XC-LEP

Bulk Convertible

REFRIGERATION DATA

Note: This data is based on store temperature and humidity that does not exceed 75°F and 55% R.H.

| B3XC-LEP | DAIRY/DELI/P | RODUCE†§ |
|------------------|--------------|----------|
| | Unlit | Lit |
| Discharge Air °F | 34 | 32 |
| Evaporator °F | 28 | 26 |
| Unit Sizing °F | 26 | 24 |

† For red meat application, lower evaporator temperature and unit sizing 3°F increase Btu 5%

§ Average evaporator temperature shown. Use dew point for high glide refrigerants for unit sizing. Care should be taken to use the dew point in PT tables for measuring and adjusting superheat. Adjust evaporator pressure as needed to maintain discharge air temperature shown.

Btu/hr/ft — Unlit Shelves‡

| B3XC-LEP | Dairy/De | LI/PRODUCE |
|----------|----------|--------------|
| | Parallel | Conventional |
| UNLIT | 1188 | 1268 |

[‡] Add 10 Btu/hr/ft *per shelf row* for LED fixtures. Add 20 Btu/hr/ft *per shelf row* for fluorescent lamps.

DEFROST DATA

B3XC-LEP

| Frequency (hr) | 8 |
|---------------------------|---|
| Defrost Water (lb/ft/day) | 7 |

($\pm 15\%$ based on case configuration and product loading.

| O FFTIME | B3XC-LEP |
|-----------------|-----------------|
| Time (minutes) | 30 |
| ELECTRIC OR GAS | Not Recommended |

CONVENTIONAL CONTROLS

Low Pressure Backup Control

CI/CO*

B3XC-LEP DAIRY/DELI/PRODUCE†
Temp (°F) 19°F / 9°F

Indoor Unit Only,

Pressure Defrost Termination* 48°F

*Use a Temperature Pressure Chart to determine PSIG conversions.

† For red meat application, reduce low pressure backup control by 3°F.

Excel B3XC-LEP

Bulk Convertible

| Electrica | l Data | | | | | | |
|------------------|---|---------------|-----------|----------------|------------------|------------|------------|
| | | 6 ft | 8 ft | 12 ft | | | |
| Number of | f Fans—12W | _ | 2 | 3 | | | |
| Number of | f Fans—7W | 2 | _ | | | | |
| | | | | | | | |
| | | Amp | | | | Watts | |
| . | . | 6 ft | 8 ft | 12 ft | 6 ft | 8 ft | 12 ft |
| Evaporato | | 0.20 | 0.60 | 0.00 | 20 | 26 | <i>5.4</i> |
| 120V | 50/60Hz Standard Energy Efficient | 0.38 | 0.60 | 0.90 | 28 | 36 | 54 54 |
| 230V | 50/60Hz Standard Energy Efficient | 0.20 | 0.30 | 0.45 | 28 | 36 | 54 |
| 230V | 60Hz Export | 0.50 | 0.66 | 0.99 | 78 | 100 | 150 |
| 230V | 50Hz Export | 0.56 | 0.76 | 1.14 | 84 | 114 | 171 |
| Minimum | Circuit Ampacity | | | | | | |
| 120V | 50/60Hz Standard Energy Efficient | 0.58 | 0.80 | 1.10 | | | |
| 230V | 50/60Hz Standard Energy Efficient | 0.40 | 0.50 | 0.65 | | | |
| 230V | 60Hz Export | 0.70 | 0.86 | 1.19 | | | |
| 230V | 50Hz Export | 0.76 | 0.96 | 1.34 | | | |
| | | | | | | | |
| Maximum | Over Current Protection 120V | 20 | 20 | 20 | | | |
| Maximum | Over Current Protection 230V | 15 | 15 | 15 | | | |
| | | | | | | | |
| Standard 1 | Lighting (T-8 fluorescent) | | | | | | |
| 1 Row 0 | | 0.51 | 0.51 | 0.77 | 59 | 59 | 85 |
| 1 Kow v | Canopy | 0.51 | 0.51 | 0.77 | 39 | 39 | 0.5 |
| ONLY LIGI | HTING CONFIGURATIONS THAT ARE COMPLIANT WIT | гн тне U.S. D | ерт. об Е | NERGY (DOE) 20 | 012 REGULATION A | ARE AVAIL | ABLE FOR |
| | USE IN THE U.S.A. | | | , , | | | |
| | | | | | | | |
| | Lighting (T-8 fluorescent) | 0.51 | 0.51 | 0.77 | 50 | 7 0 | 0.7 |
| | Rail Light | 0.51 | 0.51 | 0.77 | 59 | 59 | 85 |
| | of Shelves | 0.51 | 0.51 | 0.77 | 59 | 59 | 85 |
| | of Shelves | 1.02 | 1.02 | 1.54 | 118 | 118 | 170 |
| 3 Rows | of Shelves | 1.53 | 1.53 | 2.31 | 177 | 177 | 255 |
| EcoShine | II Canopy | | | | | | |
| EcoShii | | 0.35 | 0.46 | 0.70 | 41.4 | 55.6 | 83.4 |
| EcoShii | ne II HO | 0.42 | 0.56 | 0.84 | 50.5 | 67.2 | 100.8 |
| | | **** | **** | | | | |
| EcoShine | II Rail Light — 1 Row | 0.13 | 0.17 | 0.26 | 15.3 | 20.5 | 30.7 |
| E a Chia | II Chaluar | | | | | | |
| EcoShine 1 D and | | 0.12 | 0.17 | 0.26 | 15.2 | 20.5 | 20.7 |
| | of Shelves | 0.13 | 0.17 | 0.26 | 15.3 | 20.5 | 30.7 |
| | of Shelves | 0.26 | 0.34 | 0.51 | 30.7 | 40.9 | 61.4 |
| 3 Rows | of Shelves | 0.38 | 0.51 | 0.77 | 46.0 | 61.4 | 92.1 |

120V Lighting Circuit Total = Standard Lighting + Total Optional Lighting + Optional Shelf Lighting 120V LED Lighting Circuit Total = Canopy Lighting + Shelf Lighting + Optional Rail Lighting 230V Lighting Circuit Total = Multiply 120V Lighting Circuit Total by 0.52

Excel B3XC-LEP

Bulk Convertible

Product Data

 Recommended Usable Cube ¹ (Cu Ft/Ft)
 5.56 ft³/ft (0.52 m³/m)

 AHRI Total Display Area ² (Sq Ft/Ft)
 3.27 ft²/ft (1.00 m²/m)

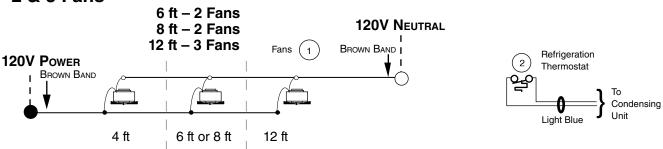
 Shelf Area ³ (Sq Ft/Ft)
 5.70 ft²/ft (1.74 m²/m)

- 1 AHRI Refrigerated Volume less shelving and other unusable space: Refrigerated Volume/Unit of Length, ft³/ft [m³/m]
- ² Computed using AHRI 1200 standard methodology: Total Display Area, ft² [m²]/Unit of Length, ft [m]
- ³ Shelf surface area is composed of bottom deck plus standard shelf complement, as shown in the Hussmann *Product Reference Guide*. The standard shelf complement for this model is (1) row of 16-inch shelf and (1) row of 18-inch shelf.

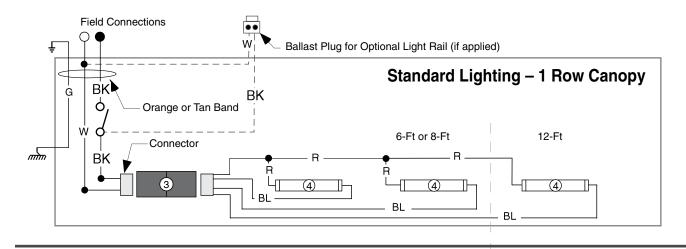
| ESTIMATED SHIPPING WEIGHT 4 | | | | | |
|-----------------------------|-----------|------------|------------|-----------|--|
| Case | | | | Solid End | |
| | 6 ft | 8 ft | 12 ft | (each) | |
| lb (<i>kg</i>) | 900 (408) | 1100 (499) | 1200 (544) | 50 (23) | |

Fan Wiring Offtime Defrost

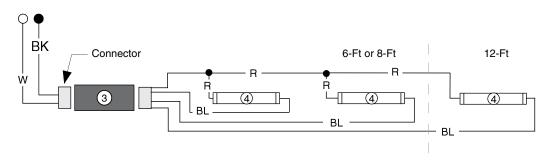
2 & 3 Fans



Light Circuits — Fluorescent Fixtures



Optional Lighting - 1 Row Rail



WARNING

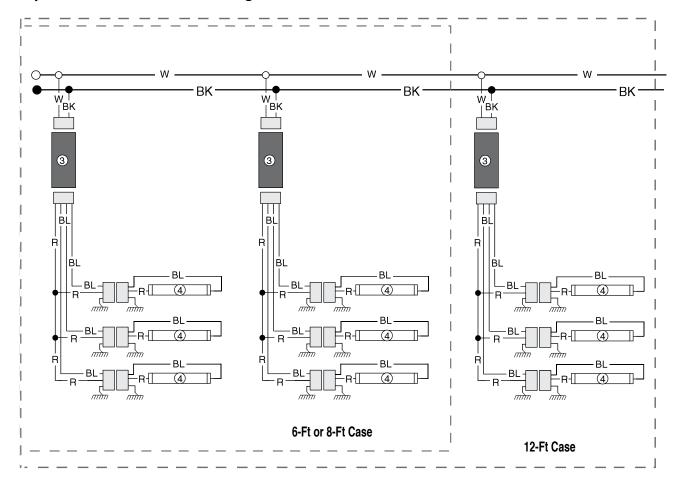
All components must have mechanical ground, and the merchandiser must be grounded.

CIRCLED NUMBERS = PARTS LIST ITEM NUMBERS

$$R = Red \qquad Y = Yellow \qquad G = Green \qquad BL = Blue \qquad BK = Black \qquad W = White$$

$$\bullet = 120V \ Power \qquad \bigcirc = 120V \ Neutral \qquad \stackrel{\bot}{=} = Field \ Ground \qquad \nearrow \longrightarrow \qquad = Case \ Ground$$

Optional Shelf Harness and Light Circuits for Three Rows of Shelves



WARNING

All components must have mechanical ground, and the merchandiser must be grounded.

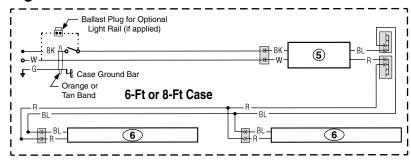
CIRCLED NUMBERS = PARTS LIST ITEM NUMBERS

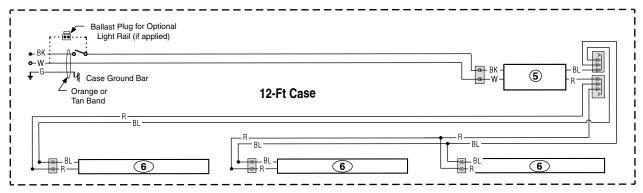
R = Red Y = Yellow G = Green BL = Blue BK = Black W = White

• = 120V Power \bigcirc = 120V Neutral $\frac{1}{7}$ = Field Ground $\stackrel{\text{min}}{\text{min}}$ = Case Ground

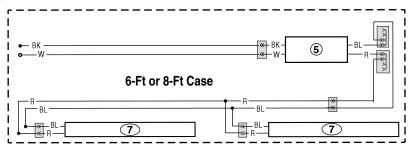
Optional Canopy and Rail Light Circuits — LED Fixtures

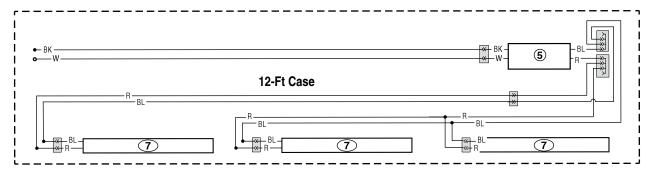
EcoShine II LED Canopy Lighting – 1 Row





EcoShine II LED Rail Lighting - 1 Row





WARNING

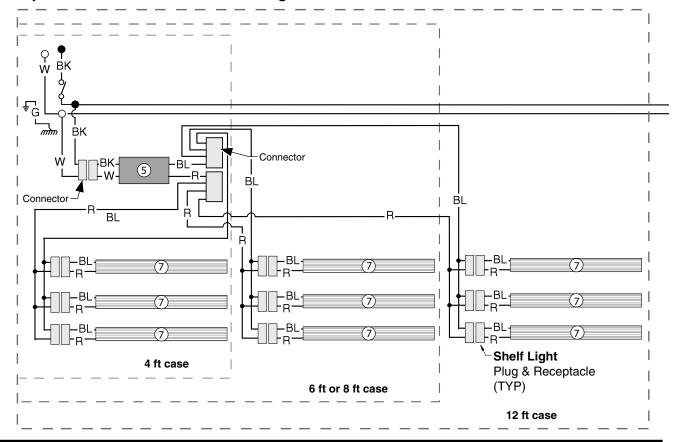
All components must have mechanical ground, and the merchandiser must be grounded.

CIRCLED NUMBERS = PARTS LIST ITEM NUMBERS

R = Red Y = Yellow G = Green BL = Blue BK = Black W = White

• = 120V Power \bigcirc = 120V Neutral \bot = Field Ground \overrightarrow{m} = Case Ground

Optional Shelf Harness and LED Light Circuits for 2 or 3 Rows of Shelves



WARNING

All components must have mechanical ground, and the merchandiser must be grounded.

CIRCLED NUMBERS = PARTS LIST ITEM NUMBERS

R = Red G = Green BL = Blue BK = Black W = White

• = 120V Power \bigcirc = 120V Neutral \bot = Field Ground \overrightarrow{mm} = Case Ground

Impact Excel B3XC-LEP

Bulk Convertible

SHELF CONFIGURATION

This case is designed for three (3) shelves.

The depth of each shelf is critical to case performance.

Top Shelf Depth

12 inches

or

14 inches

Second Shelf Depth

14 inches

or

16 inches

Third Shelf Depth

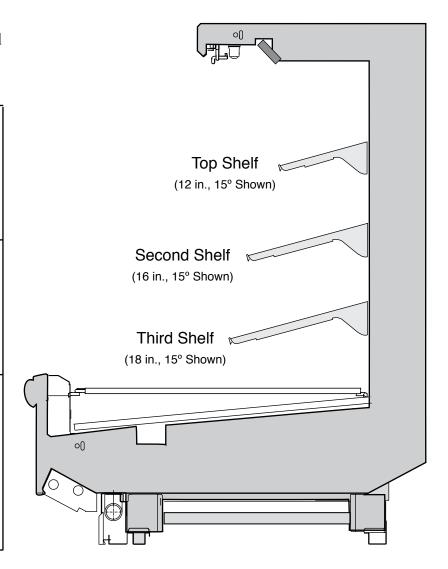
16 inches

or

18 inches

or

20 inches



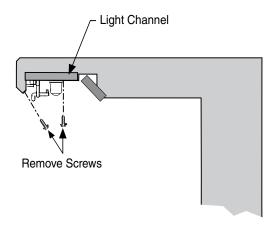
Impact Excel B3XC-LEP

Bulk Convertible

The ballast for the canopy and shelf lamps is located behind the canopy on the left-hand end (when facing case) of the merchandiser.

To access the ballast:

1. Remove screws at bottom edge of canopy and rear of light channel.



- 2. Lower light channel which will pivot on hinge.
- 3. Service or replace ballasts as required.
- 4. Reassemble items as they were originally installed.

NOTE: Rail lamp ballast is located in the electrical raceway.

